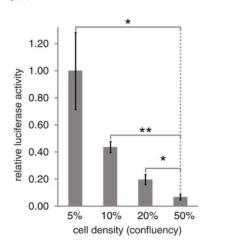
Graphics for Grammar Analysis

Danny Kaplan

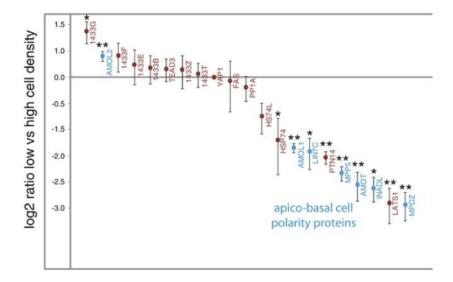
Data Computing

Scientific graphics

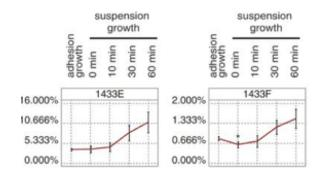
One _____



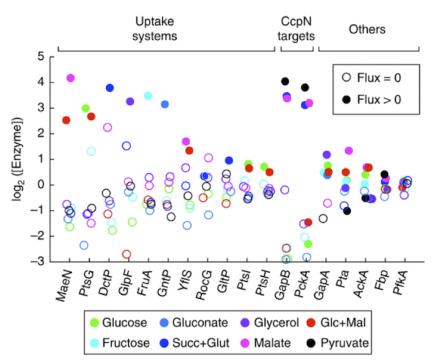
Two _____



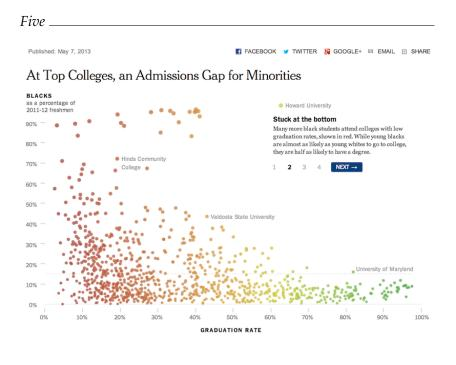


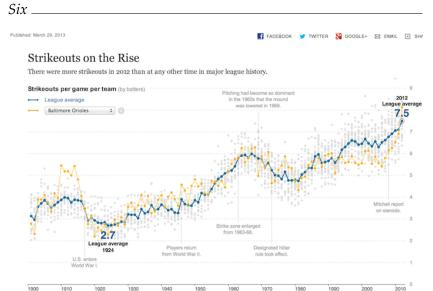


Four.



Data Visualizations







Girls Lead in Science Exam, but Not in the United States ← Boys scoring higher than girls Girls scoring higher than boys →



The exam, which is given every three years, was taken in 2009 by 470,000 students in 65 developed nations. The 2012 data will be available in December. China, Taiwan and the United Arab Emirates released data from a single city, not the whole country

Eight _

